

FACTSHEET FPM ASBL / December 2020

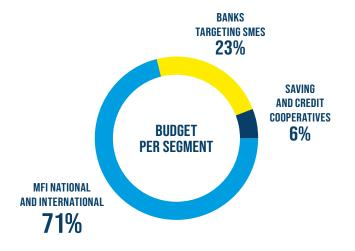


THE TECHNICAL ASSISTANCE PORTFOLIO

since its launch in 2011

PROJECT PORTFOLIO DETAILS	2020*	SINCE 2011
Number of projects	45	360
Total volume approved (USD millions)		16.2
Number of direct technical assistance (DTA) projects	25	204
Number of training courses	9	93
Number of forums	8	46
Number of market studies	2	17
Number of PFIs (DTA)	1	27

^{*} With the aim of harmonising and facilitating the monitoring of the effects and developments of the Fund's activities, the FPM ASBL has redefined certain basic project management concepts. These changes have been introduced since the first quarterly report of 2019. These include concepts such as: intervention plan, project, batch of activities or intervention area.











27 PFIS(Partner Financial Institutions)







FPM ASBL CONTRIBUTION TO FINANCIAL INCLUSION THROUGH ITS PARTNER FINANCIAL INSTITUTIONS

December 2020

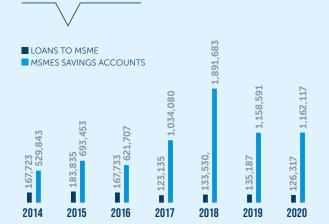
126,317 MSME LOANS

USD 1,101 MILLION of outstanding savings portfolio Average savings amount USD 947

1,162,117 SAVINGS ACCOUNTS 517 MILLION USD of outstanding loan portfolio

Average loan size 4,093 USD

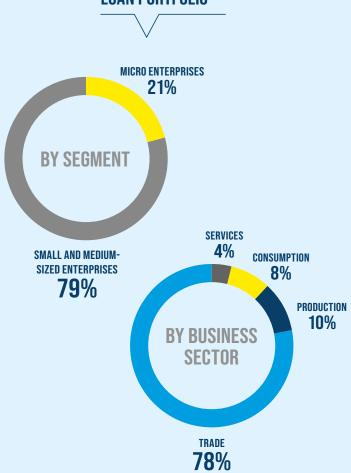
NUMBER OF MSMES AND SAVERS WITH PFIS



OUTSTANDING LOANS AND SAVINGS WITH PFIS - USD MILLION



PFIS' OUTSTANDING LOAN PORTFOLIO



For more information about FPM's mission and objectives in DR Congo see **www.fpm.cd**





















